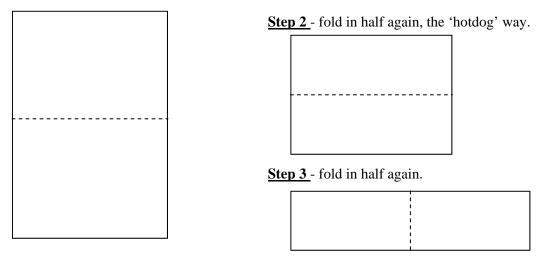
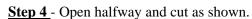
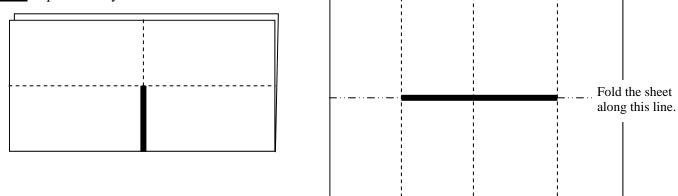
Making A Mini-Book

You may have to do this to visualize it! The kids love to write in these little books. **Step 1** - Begin with a piece of copy paper or newsprint. Fold in half.

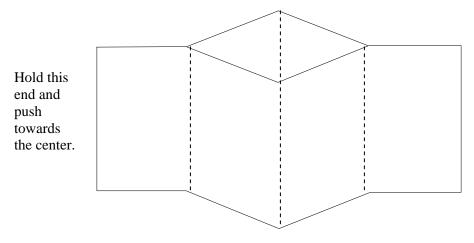


<u>Step 5</u> - Open the sheet completely, then fold once the 'hotdog' way.





<u>Step 6</u> - Push the ends together until they meet. Now you can see the 8 pages of the book. Glue the double pages together.



Hold this end and push towards the center.