Little Books

For

December



Using the little books:

Each little book has one, two or three of these options:

- print and black and white illustrations

This option is best if the book is being read by the class or a group, with a copy for each child. The picture tells the child what the words are likely to be, so early readers can be successful. The pictures may be coloured later.

- print with no illustrations

The children can draw their own illustrations, once they have been taught the words and can read the little book - or each page can be taught and then the illustration drawn.

- print with coloured illustrations.

To print a class set of little books in colour is likely too expensive, but the teacher can teach from a coloured copy. The coloured copy could be tacked on a bulletin board for 'read the room' activities, or put in the class library for later reading.

Making the little books.....

The pages in the little books in PDF have been turned so that they should photocopy correctly.

To photocopy from one-sided copies, the pages should stand the 'tall' portrait way. On the top of the pile, page 1 and 8 should face right, under it page 2 and 7 should face left, page 3 and 6 should face right and page 4 and 5 at the bottom of the pile should face left. Fold in half, of course.

To staple, use a 'long neck' stapler and put two staples on the fold.

Ideas for Teaching the Little Books

1. Christmas Alphabet Chant

What is a chant? A chant is said to a rhythm. Read this chant to "long, long, short/short", - 2 long beats and 3 short ones - if this makes sense!

Print this on a chart and read through several times with the rhythm, touching under the alphabet letters and the words. Find words that the students know and highlight them. Read the poem in unison. Read a verse and have students come up and touch under the words and find specific words.

Talk about rhymes, and find the rhyming letter and word.

If you have a Smartboard, use the coloured copy to read the little book or use your coloured copy. Give out the black and white student copies of the little book, and read it through together. Put the students in pairs and have each child read it through.

Colour the little books and take them home to read.

2. Santa's Reindeer ABC

This is another alphabet chant, this time with seven strong equal beats.

The words are a bit silly, and you might have the students act it out with hands above their heads and fingers spread for antlers.

Follow the procedures for the Christmas Alphabet Chant.



3. Christmas Presents

Print this on a chart and read through several times, touching under the words. Find words that the students know and highlight them. Read the poem in unison. Read a verse and have students come up and touch under the words and find specific words.

Talk about rhymes, and find the rhyming letter and word.

Teach the actions!

See all the presents By the Christmas tree. (Hands in sweeping motion.)

Some for you (Point to others.) And some for me. (Point to self.)

Long ones, (Hands spread wide apart.) Tall ones, (Measure from the floor.)

Short ones, too. (Hands close together.)

And here is a round one (Make circle with arms.) Wrapped in blue.

Isn't it fun to look and see All the presents by the Christmas tree? (Nod.)

Have one student read the poem while the others follow in unison doing the actions.

If you have a Smartboard, use the coloured copy to read the little book or use your coloured copy. Give out the black and white student copies of the little book, and read it through together. Put the students in pairs and have each child read it through.

Colour the little books and take them home to read.

4. Christmas Counting

This little book helps to teach the numeral words. Talk about the words to nine first.

Put up the coloured copy and read the book through. Count the nine objects. They have been placed in several different groupings - you could make equations for them.

As the verses are repeated except for the object and the last line, the students should find this quite easy to read.

There is one different version - with blanks where the children can print a Christmas word of their own and then add the last sentence.

5. I Like To See Christmas

This is a very simple little book - good for your children with reading difficulties - or Kindergarten students.

Make a chart titled <u>At Christmas</u>, with "I like to see _____", and have the children fill in the blanks with words of their choosing. You can also make a chart of Christmas words that the students will use in their writing.

Bring out your coloured copy of the little book, and read it through. Discuss the known words in the little book.

The children can each get a copy of the little book and/or a copy of the one with no illustrations where they can fill in the blanks with words of their choosing and then make illustrations.

6. Rudolph

Teach the song, "Rudolph the Red-nosed Reindeer".

Print the poem on a chart and read it through several times. Talk about the nose.....why might it be red? Do you think that is a good idea? (I have always thought that Rudolph's nose should have been yellow - a much better illuminating light than red!)

Find words that are known and highlight them, and look for the colour words. How many times can they find 'Rudolph' and 'Santa'?

They will enjoy the coloured little book, especially if you have a Smartboard - or perhaps you can print the pages larger.

When it has been read through until it is memorized, give out the little books. The students can read the book in groups, and colour the pictures.



7. Santa

This is a second spelling book, but the two books have different poems. This one is a song, sung to 'B I N G O'.

Again, print the poem on a chart. Only the first lines are different, so it is easy to read. Find the repeating parts, and learn the words in the first lines. Read the song and sing it, following the words on the chart.

Show the coloured book and read and sing through it.

Give the students a copy of the little book, and as the song is sung, have them follow the words on each page with a finger. Watch to see if everyone can do it, and help any child who has difficulty.

8. Little Elf, Little Elf

Here is the compulsory five senses Christmas book! Teach it as the previous stories.

It is fun to make a good chart (that you can use for years). It can be done on one chart or the five separate pages for your bulletin board.

For the lights on the Christmas tree, put a small string of LED (cool) lights on a coloured drawing of a Christmas tree.

For the sleigh bells ringing, do a picture of a reindeer with a collar. Buy a package of little round bells at the dollar store and attach them.

For Santa's beard, draw Santa's head and glue cotton batting to the beard, mustache, eyebrows and hat band.

For something in the oven, draw one or more gingerbread men, paint a light layer of glue and sprinkle with cinnamon - or perhaps you can find cinnamon spray.

For what do you eat (taste) - put enough candy canes for your class. A treat for the last day!



9. S-A-N-T-A

This is an easy book, suitable for your lower readers. Print it on a chart, and read it through several times, touching the words as you read.

Find words that the students know and highlight them. Discuss the word 'sleet'.

If you have a Smartboard, use the coloured copy to read the little book or use your coloured copy. Give out the black and white student copies of the little book, and read it through together. Put the students in pairs and have each child read it through.


Colour the little books and take them home to read.








Literacy Extras Grade One - December

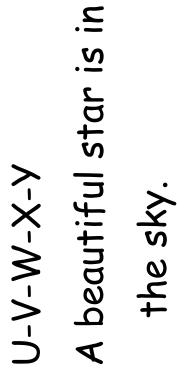




A-B-C-D-E
Here we are 'round our Christmas tree.

Z-Z-Z-Z-We're too excited to ever go to bed!

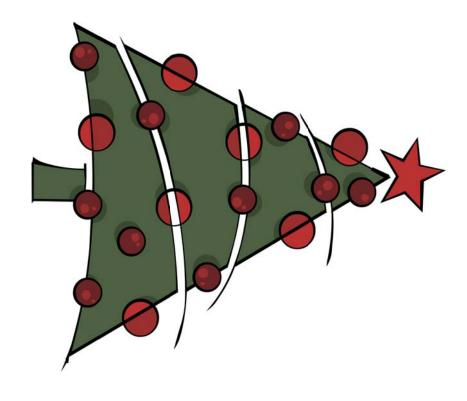







F-G-H-I-J Christmas is our favourite day!

9




K-L-M-N-O

All the lights are
sparkling in the snow!




P-Q-R-S-T
The world looks
wonderful, we all agree.


4



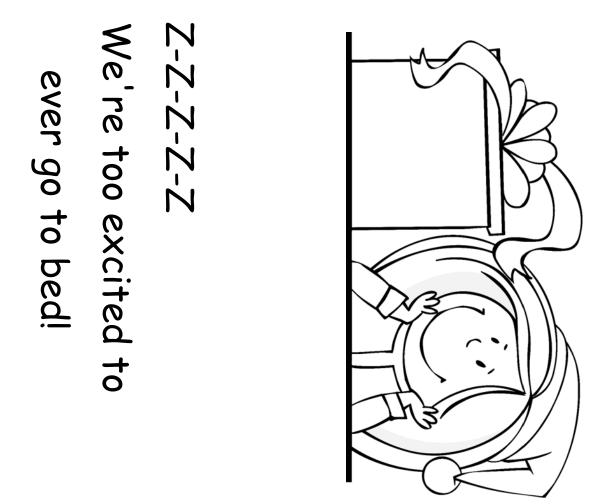



Literacy Extras Grade One - December






A-B-C-D-E Here we are 'round our Christmas tree.





A beautiful star is in V-X-W-V-U the sky.



favourite day! Christmas is our

F-6-H-I-J

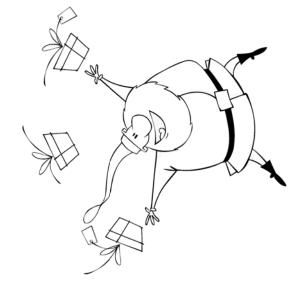
K-L-M-N-O

All the lights are
sparkling in the snow!

P-Q-R-S-T The world looks

wonderful, we all agree.

4



Christmas

Alphabet Chant

A-B-C-D-E
Here we are 'round our Christmas tree.

Z-Z-Z-Z-We're too excited to ever go to bed!

V-X-W-V-U

A beautiful star is in

the sky.

F-6-H-I-J

Christmas is our

favourite day!

K-L-M-N-O

All the lights are


sparkling in the snow!

P-Q-R-S-T

The world looks


wonderful, we all agree.

4





Literacy Extras Grade One - December



ABCDEFG



Santa's reindeer should be home in bed!

~


`




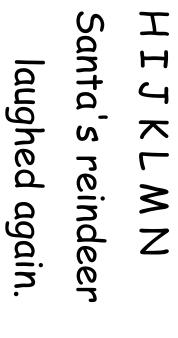
Santa's reindeer

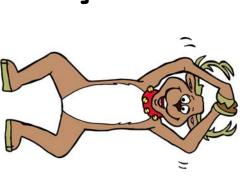
laughed at me.

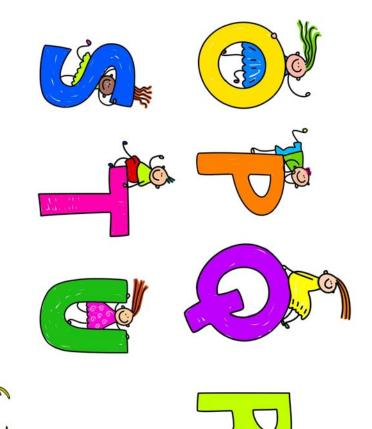
V W X and Y and Z












OPQRSTU Haven't they

something else to do?

4


G



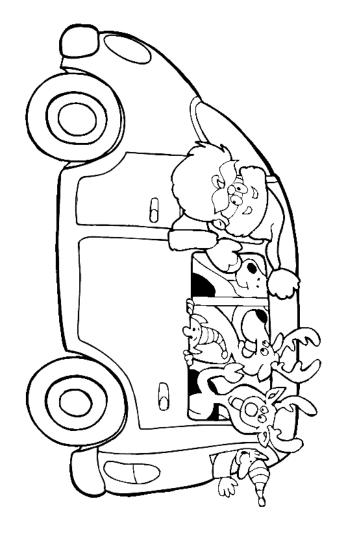


Literacy Extras Grade One - December

ABCDEFG







Santa's reindeer should be home in bed!

~




Santa's reindeer

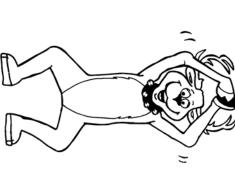
V W X and Y and Z

laughed at me.

4

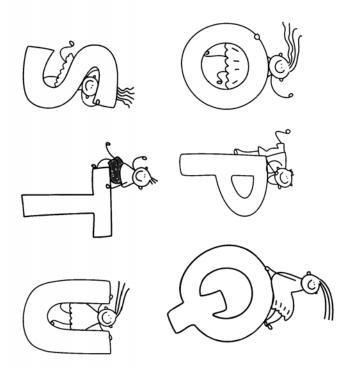


HIJKLMN Santa's reindeer laughed again.



OPQRSTU Haven't they

something else to do?



വ

Santa's Reindeer ABC Book

Literacy Extras Grade One - December

ABCDEF6

Santa's reindeer should be home in bed!

~

_

Santa's reindeer

V W X and Y and Z


laughed at me.


HIJKLMN Santa's reindeer laughed again.

OPQRSTU


Haven't they

something else to do?

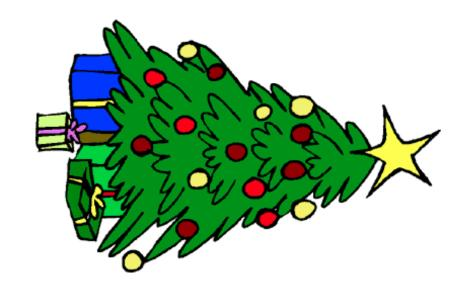




Literacy Extras Grade One - December

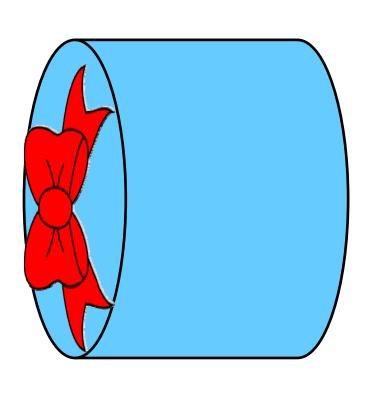


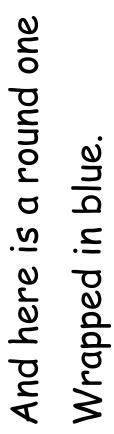
See all the presents
By the Christmas tree.



Isn't it fun to look and see

All the presents by the Christmas tree?



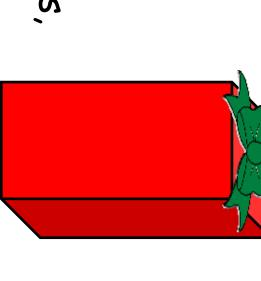


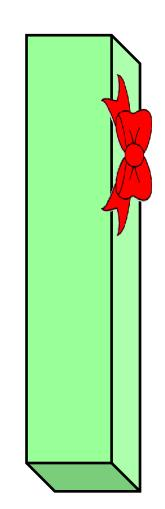


Some for you And some for me.

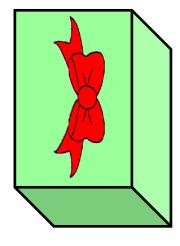
`

Long ones, Tall ones,







Short ones, too,




4






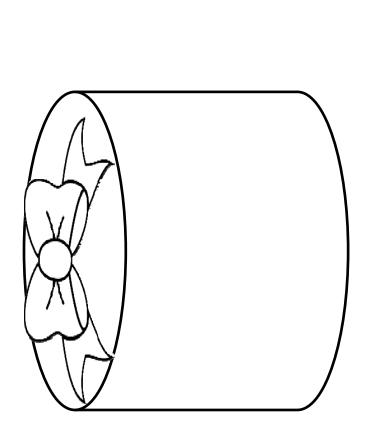
Literacy Extras Grade One - December



See all the presents
By the Christmas tree.



Isn't it fun to look
and see
All the presents by the
Christmas tree?



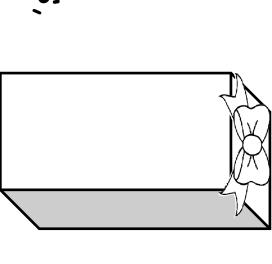


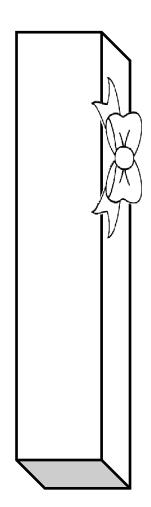


Some for you

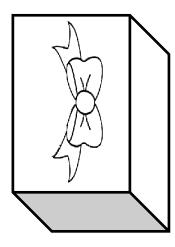
And some for me.

Long ones, Tall ones,





Short ones, too,



Christmas

Presents

Literacy Extras Grade One - December

See all the presents
By the Christmas tree.

Isn't it fun to look
and see

All the presents by the
Christmas tree?

Some for you And some for me.


And here is a round one Wrapped in blue.

Long ones, Tall ones,

Short ones, too,

4


G




Christmas

Counting

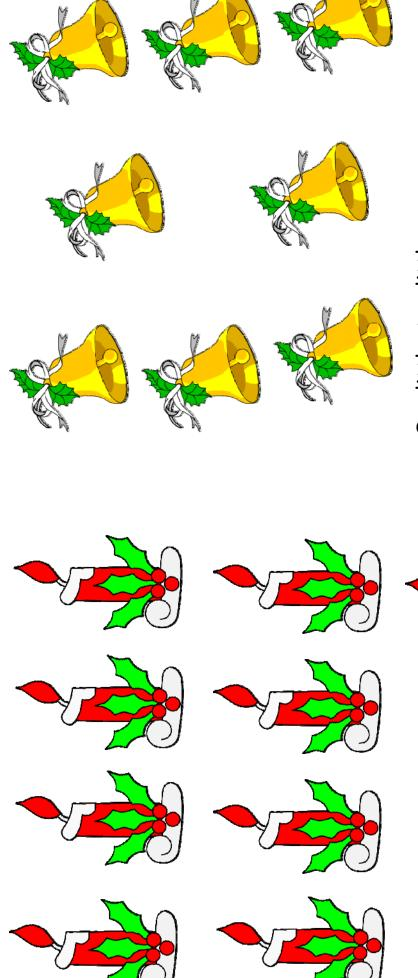


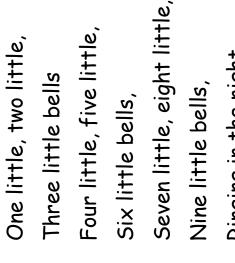


One little, two little,
Three little stars
Four little, five little,
Six little stars,
Seven little, eight little,
Nine little stars,
Twinkling in the sky.



One little, two little,
Three little elves
Four little, five little,
Six little elves,
Seven little, eight little,
Nine little elves
Making lots of toys.





Ringing in the night.

Shining in the night.

Nine little candles,

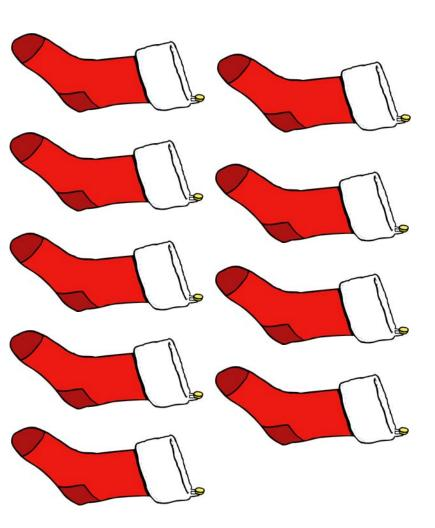
Seven little, eight little,

Four little, five little,


Six little candles,

One little, two little,


Three little candles



One little, two little,
Three little stockings
Four little, five little,
Six little stockings,
Seven little, eight little,
Nine little stockings,
Hanging in a row.




One little, two little,
Three little candy canes
Four little, five little,
Six little candy canes,
Seven little, eight little,
Nine little candy canes,
On the Christmas tree.




Christmas

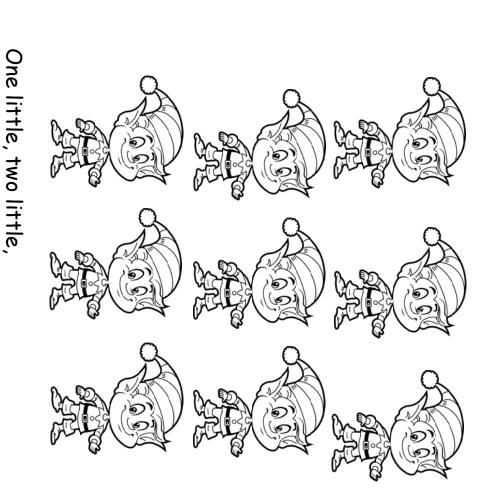
Counting



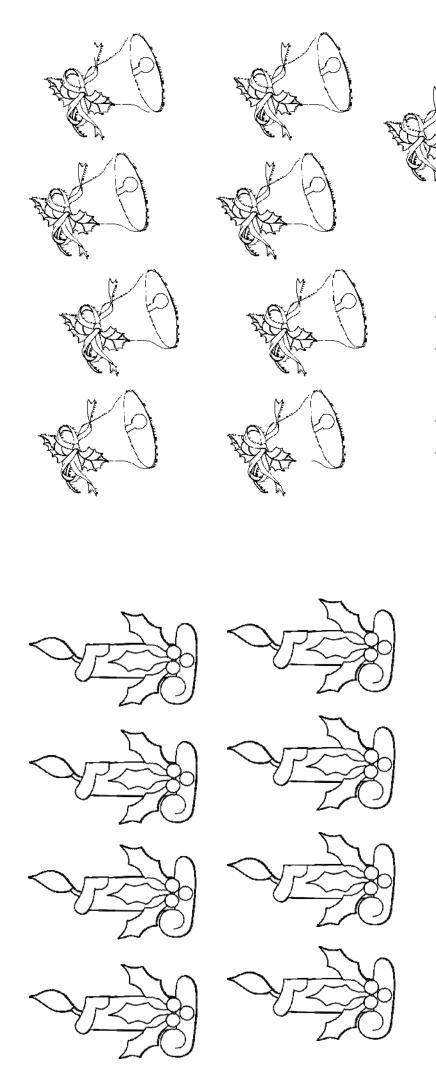
Literacy Extras Grade One - December



One little, two little,
Three little stars
Four little, five little,
Six little stars,
Seven little, eight little,
Nine little stars,
Twinkling in the sky.



Three little elves
Four little, five little,
Six little elves,
Seven little, eight little,
Nine little elves
Making lots of toys.



Seven little, eight little, Four little, five little, One little, two little, Ringing in the night. Three little bells Nine little bells, Six little bells,

Four little, five little,

Six little candles,

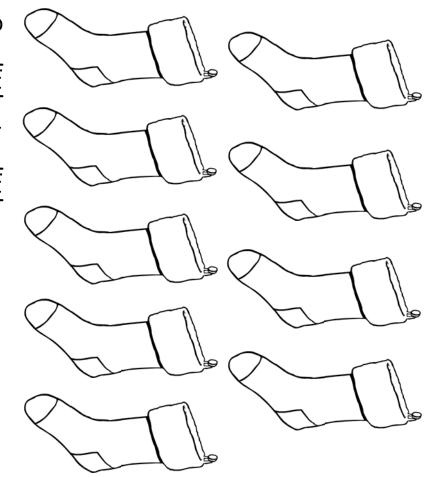
One little, two little,

Three little candles

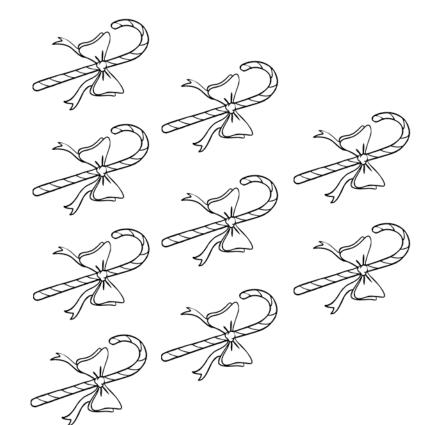
Shining in the night.

Seven little, eight little,


Nine little candles,



One little, two little,
Three little stockings
Four little, five little,
Six little stockings,
Seven little, eight little,
Nine little stockings,
Hanging in a row.



One little, two little,
Three little candy canes
Four little, five little,
Six little candy canes,
Seven little, eight little,
Nine little candy canes,
On the Christmas tree.



Christmas

Counting

Literacy Extras Grade One - December

One little, two little,
Three little
Four little, five little,
Six little
Seven little, eight little,
Nine little

Four little, five little,
Six little______
Seven little, eight little, One little, two little, Three little ____

Nine little __

က

One little, two little,

Three little
Four little, five little,


Six little
Seven little, eight little,

Nine little

One little, two little,


Three little
Four little, five little,
Six little
Seven little, eight little,
Nine little

One little, two little,
Three little
Four little, five little,
Six little
Seven little, eight little,
Nine little



Literacy Extras Grade One - December

I like to see the Christmas tree.



I like to see my friends at Christmas!



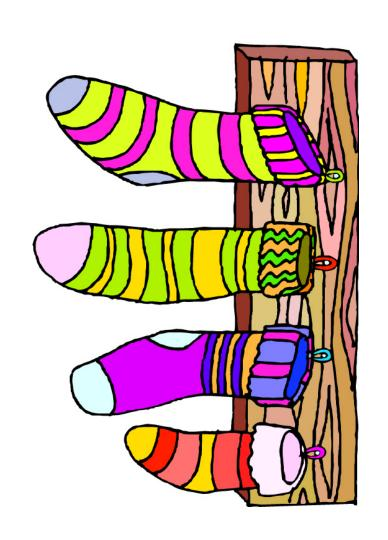
I like to see the

presents.

Christmas lights.




I like to see the Christmas stars.



I like to see the stockings.

4

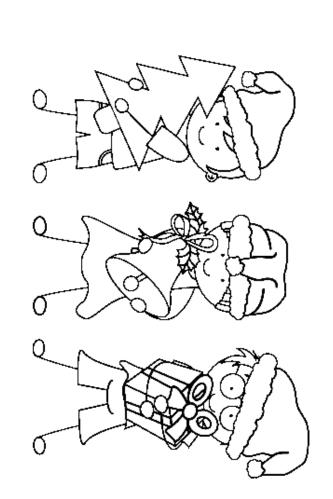




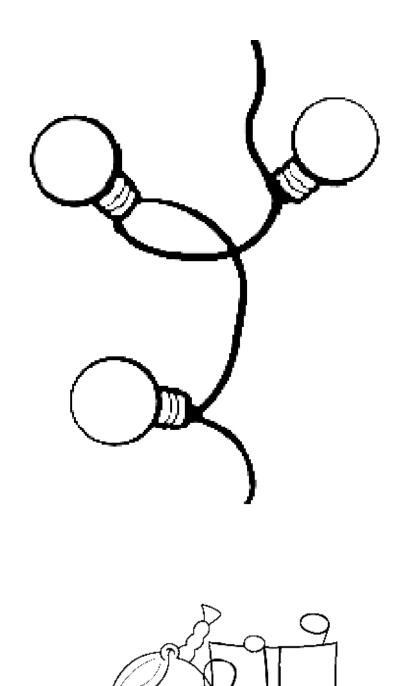
Literacy Extras Grade One - December

I like to see the

Christmas tree.



I like to see my friends at Christmas!



Christmas lights.

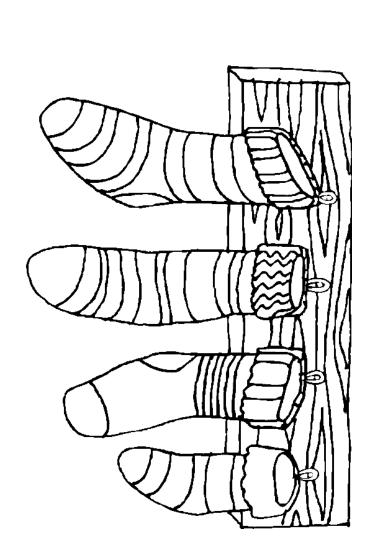
I like to see the

presents.

4

I like to see the

Christmas stars.



I like to see the stockings.

I Like To See Christmas

Literacy Extras Grade One - December

I like to see

_at Christmas!

I like to see

~

I like to see

4

I Like To See Christmas

Literacy Extras Grade One - December

I like to see the Christmas tree.

I like to see my friends at Christmas!

I like to see the

presents.


Christmas lights.


I like to see the

Christmas stars.

I like to see the stockings.


4





Literacy Extras Grade One - December



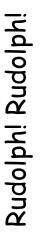


If your nose is blue! You can't guide Santa Rudolph! Rudolph! What will you do?

Rudolph! Rudolph!

'Cause your nose is red! And now we know you're ready, The children are in bed.





Santa gave a wink.

But what will Santa think If your nose is pink?



Rudolph! Rudolph!

You're such a funny fellow.

Who will know it's you If your nose is yellow?


m




If your nose is green! Your way cannot be seen Rudolph! Rudolph! Through the winter weather

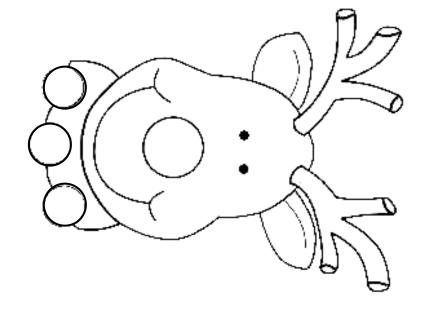


If your nose is black! Santa has his sack. But you're not ready

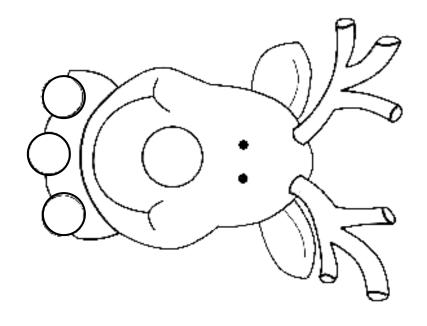




Literacy Extras Grade One - December



Rudolph! Rudolph! What will you do? You can't guide Santa If your nose is blue!

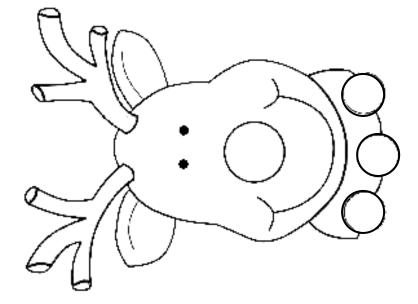


Rudolph! Rudolph!

The children are in bed.

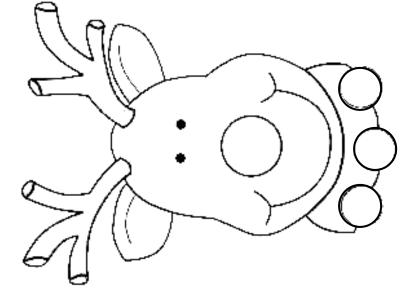
And now we know you're ready,

'Cause your nose is red!

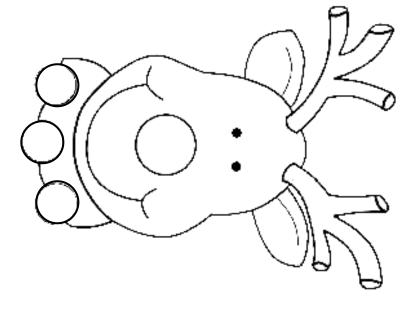


Rudolph! Rudolph! Santa gave a wink. Rut what will Santa

Sania gave a wink. But what will Santa think If your nose is pink?



Rudolph! Rudolph! You're such a funny fellow. Who will know it's you If your nose is yellow?




Rudolph! Rudolph!

Your way cannot be seen

Through the winter weather

If your nose is green!

Rudolph! Rudolph!
Santa has his sack.
But you're not ready
If your nose is black!





Literacy Extras Grade One - December



I know a man with a long white beard,

And Santa is his name-o.



S-A-N-T-A, S-A-N-T-A,
S-A-N-T-A,
And Santa is his name-o.



He says Merry Christmas

to everyone,

And Santa is his name-o.



S-A-N-T-A, S-A-N-T-A,

S-A-N-T-A,





He slides down the chimney with his sack of toys

And Santa is his name-o.




S-A-N-1-A, S-A-N-1-A,
S-A-N-T-A,
And Santa is his name-o.






Literacy Extras Grade One - December



I know a man with a long white beard,

And Santa is his name-o.




S-A-N-T-A, S-A-N-T-A,
S-A-N-T-A,
And Santa is his name-o.



He says Merry Christmas


to everyone,

And Santa is his name-o.



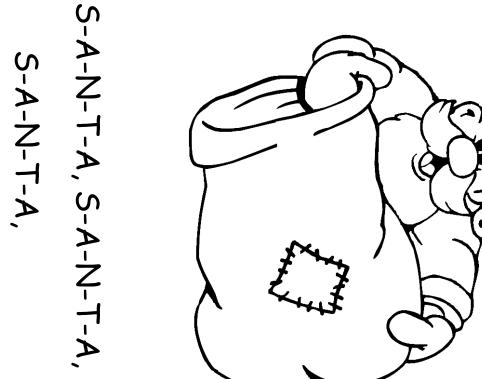
S-A-N-T-A, S-A-N-T-A,

S-A-N-T-A,



He slides down the chimney with his sack of toys

And Santa is his name-o.



And Santa is his name-o.

4

S-A-N-T-A

Literacy Extras Grade One - December

I know a man with a long white beard,

And Santa is his name-o.

S-A-N-T-A, S-A-N-T-A, S-A-N-T-A,

He says Merry Christmas

to everyone,

And Santa is his name-o.

S-A-N-T-A, S-A-N-T-A,

S-A-N-T-A,

He slides down the chimney with his sack of toys

And Santa is his name-o.

S-A-N-T-A, S-A-N-T-A, S-A-N-T-A,





Literacy Extras Grade One - December



Little Elf, Little Elf, What do you see?

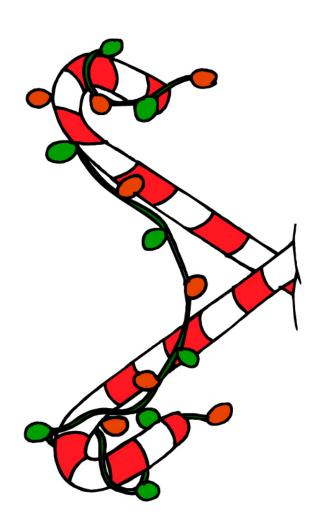
Shimmering lights
On the Christmas tree.



Merry Christmas!

From:

Little Elf





Little Elf, Little Elf, What do you hear? Sleigh bells ringing On Santa's reindeer.

So crunchy and sweet.

Little Elf, Little Elf,

What do you eat?

Candy canes



Little Elf, Little Elf,
What do you touch?
Santa's soft beard,
I like it so much.


Little Elf, Little Elf,
What do you smell?

What do you smell?

Something's in the oven,

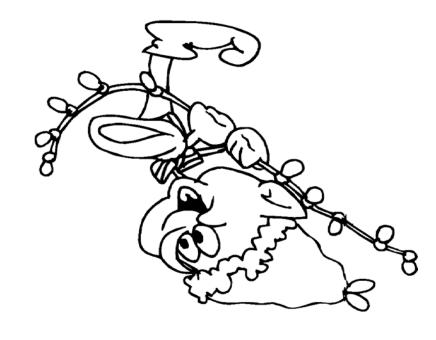
But I won't tell.

4





Literacy Extras Grade One - December



Little Elf, Little Elf,

What do you see? Shimmering lights

On the Christmas tree.

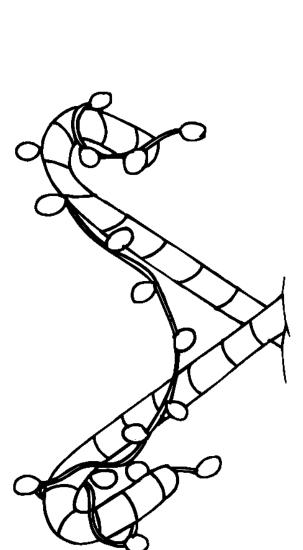


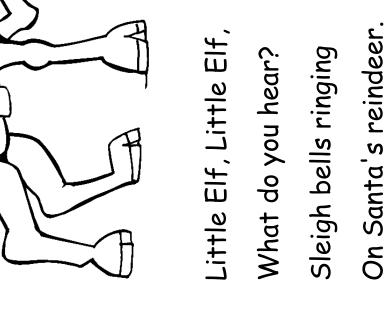
Merry Christmas!

From:

Little Elf








Little Elf, Little Elf,

What do you eat?

Candy canes

So crunchy and sweet.



Little Elf, Little Elf,
What do you touch?
Santa's soft beard,
I like it so much.

Little Elf, Little Elf,
What do you smell?
Something's in the oven,
But I won't tell.

G



Little Elf,

Little Elf

Literacy Extras Grade One - December

Little Elf, Little Elf,

What do you see?

Shimmering lights
On the Christmas tree.

Merry Christmas!

From:

Little Elf

Little Elf, Little Elf,

Little Elf, Little Elf,

What do you eat?

Candy canes

On Santa's reindeer.

What do you hear? Sleigh bells ringing

So crunchy and sweet.

Little Elf, Little Elf,
What do you touch?
Santa's soft beard,
I like it so much.

Little Elf, Little Elf,
What do you smell?
Something's in the oven,
But I won't tell.





Literacy Extras Grade One - December



Who laughs this way? HO, HO, HO!



Who brings fun
For girls and boys?

S-A-N-T-A



His hair is white.

His nose is red.

He wears a hat

To cover his head.



S-A-N-T-A




Who drives his sleigh
Through sleet and snow?



4


G





Literacy Extras Grade One - December

Who laughs this way? HO, HO, HO!




Who brings fun For girls and boys?

S-A-N-T-A

~

\



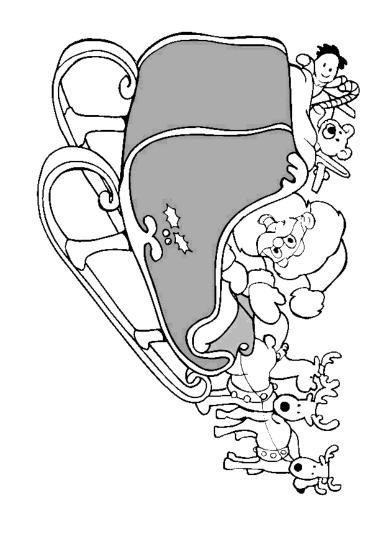
His hair is white.


His nose is red. He wears a hat To cover his head.

S-A-N-T-A

9

Who drives his sleigh Through sleet and snow?





G

S-A-N-T-A



Literacy Extras Grade One - December

Who laughs this way? HO, HO, HO!

Who brings fun For girls and boys?

S-A-N-T-A

His hair is white. His nose is red. He wears a hat To cover his head.

Who drives his sleigh Through sleet and snow?

S-A-N-T-A